





When Women Thrive is a call to organizations and leaders to think and act differently to advance gender diversity. It is a business imperative with deep and profound social implications — an imperative that every business leader needs to personally drive. Now is the time for us to take action.

Be part of it:

#WhenWomenThrive
www.whenwomenthrive.net

AMPLIFYING THE CONVERSATION

In 2014, we released our inaugural When Women Thrive report to amplify the conversation about how to fully engage the global female workforce. Policymakers, academics, CEOs, nonprofits, media, employers, and women themselves recognize that advancing women in the workforce offers one of the biggest opportunities to impact growth, innovation, community, and vitality. But data shows that significant roadblocks remain, despite advances over the past several decades.

Women are still a staggering 118 years away from closing the gender gap — in terms of labor market opportunity, education, health, and political clout — according to the World Economic Forum's recently released 2015 Global Gender Gap report. 118 years!

We can — and must — do better, and employers and leaders have a critical role to play. The time has come for us to think and act differently.

To break through the inertia and accelerate progress, organizations need actual behavioral change on the individual level - beginning with leaders and progressing peer by peer to create real momentum for change. Organizations need women and men together to recognize that all are better off economically and personally when women make up a larger share of the workforce. And women and men need targeted programmatic changes built on robust proof of what is helping and what is hurting the advancement of women in their own organizations.

When Women Thrive one year later — the most comprehensive look at women in the workplace

Since the release of When Women Thrive, we have had the pleasure of continuing the conversation with thousands of leaders and employers eager to share their progress on the journey toward enhanced gender diversity in their own organizations. With 13 additional countries added in 2015, our research now covers responses from 583 companies across 42 countries, including data on 3.2 million employees, making it the largest study of its kind.

This expanded footprint has enabled us to develop the most robust insights to date about what is required to help women thrive. In this report, we share information about the strategies and tactics that are moving the needle, and about those that are not. We tell you which levers are associated with the largest gains, and provide specific steps you can take to increase the representation of women in your organization. Finally, we share with you a proven roadmap - no matter where you are today to make that journey to a thriving and gender diverse workforce.

To purchase the full edition of *When Women Thrive*, *Businesses Thrive*, please visit

www.whenwomenthrive.net

Women are just one component of a thriving workforce

Our ultimate goal in sponsoring this work is broader than ensuring that women thrive — it is ensuring a thriving workforce that is diverse and inclusive of all populations. This is what drives innovation and growth in organizations and what drives the advancement of society.

We begin here with women because of the glaring and persistent gap in female workforce participation worldwide and the tremendous danger - and opportunity - this presents to companies and societies. But our approach to analyzing and addressing the drivers of female participation can and should be used to maximize the engagement and productivity of all diverse segments of the workforce.

Thank you to all of our participating organizations


We are very grateful to all the organizations that contributed their data and insights to inform When Women Thrive. Our goal now is to further focus the tremendous interest and commitment generated over the past year into an ongoing dialogue among stakeholders that accelerates our progress toward sustained gender diversity in the workforce. Over the course of this multiyear journey, we will continue to track progress across this community and refine our recommendations as needed.

We invite you to join us in seizing this moment. Only by engaging the full talents of both women and men can we expect to keep our organizations and our societies growing.

PATRICIA A. MILLIGAN

Global Leader of When Women Thrive and Multinational Clients Group, Mercer





EXECUTIVE SUMMARY 2016 5

THIS RESEARCH IS UNIQUE — AND IS DRIVING REAL OUTCOMES

Building on considerable research that proves the link between diversity, innovation, and profitability, When Women Thrive leverages Mercer's extensive experience with thousands of companies around the world to help understand the actual drivers of success in building gender diversity. Here is a summary:

Global: Our study covers 583 organizations in 42 countries, representing 3.2 million employees, including 1.3 million women.

Holistic: Our research is more than a snapshot of where organizations stand today, and focuses on linking diversity and inclusion (D&I) programs and policies across health, wealth, and career to tangible outcomes.

Predictive: Using the data collected from participating organizations, we are able to forecast how workforces are positioned for change over the next 10 years.

Ongoing, real time:

Through our open survey, we will add to our growing database and regularly analyze the latest inputs to provide critical insights, and keep business leaders on the cutting edge.







UNIQUE SURVEY SUBMISSIONS FROM 583 ORGANIZATIONS



EMPLOYEES REPRESENTED IN THEIR EMPLOYER'S RESPONSES, INCLUDING 1.3 MILLION WOMEN

LINKS HR PROGRAMS

FOCUSED ON EMPLOYEE

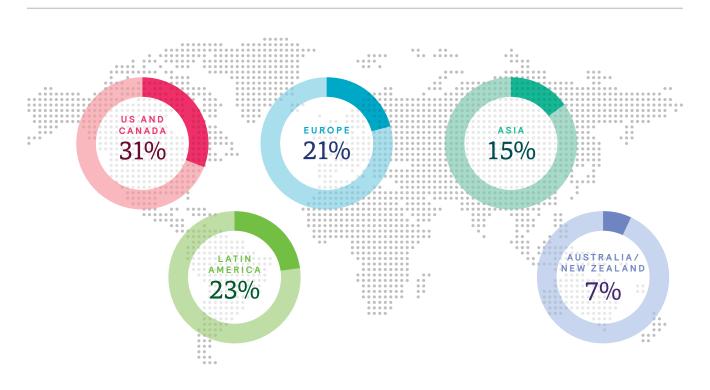
HEALTH, WEALTH, AND CAREER

TO SUCCESS IN BUILDING GENDER DIVERSITY

PARTICIPANT PROFILE

PARTICIPATION BY REGION

FIGURE 1. PARTICIPANT PROFILE BY REGION (N=647)

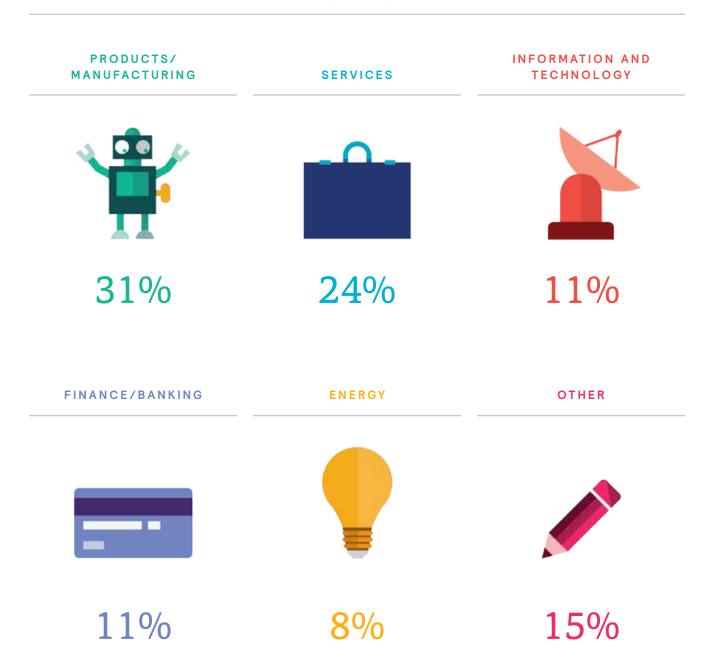


A note about organizations in the Middle East and Africa:

Ensuring that women thrive in the Middle East and Africa is critical to the region's economic and social development. This report captures limited findings from the Middle East and Africa. We hope to capture additional data from these regions in the future and include the outcomes in our report.

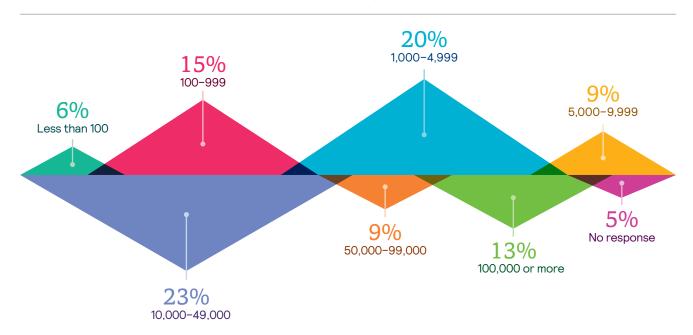
PARTICIPATION BY INDUSTRY

FIGURE 2. PARTICIPATION BY INDUSTRY (N=647)



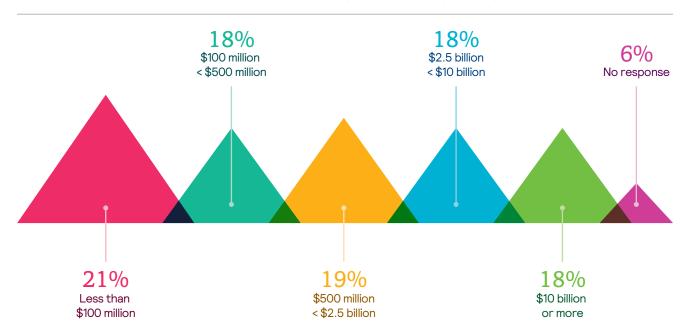
PARTICIPATION BY GLOBAL EMPLOYEE HEADCOUNT SIZE

FIGURE 3. DISTRIBUTION BY HEADCOUNT SIZE (N=647)



PARTICIPATION BY TOTAL REVENUE SIZE

FIGURE 4. DISTRIBUTION BY REVENUE SIZE (GLOBALLY) (N=647)



PARTICIPATING ORGANIZATIONS

- 36 South Capital Advisors LLP
- 3N
- Aberdeen Asset Management
- Acando
- Accor
- · Adidas Group
- AECOM-INOCSA
- · Airbus Helicopters
- Alcor
- · Alliance One International
- Alstom
- Amadeus
- AMD
- · American Express
- Amgen
- · Amica Mutual Insurance
- Amil
- Amundi
- Andersen Tax
- Apotex
- Arcos Dourados Comercio de Alimentos
- Armaggan
- Arriva
- Arrow Electronics
- Assicurazioni Generali
- AstraZeneca
- AT&T
- Atkins
- · Atla Consultoria
- Australia and New Zealand Banking Group (ANZ)
- · Avaya Argentina SRL
- Avery Dennison
- Avon
- AXA
- · B. Braun Medical Devices
- Bakhtar Development Network Global (BDN Global)
- · Banco Hipotecario
- Bancompartir

- BASF
- Bayer
- BC Assessment
- Beaulieu ASIA
- Beijing Kerry Property Development
- Belatrix Software
- Belgacom
- Bell
- Bematech
- Bepensa
- Best Buy
- · Blue Shield of California
- BNP Paribas
- Bose
- Bouygues
- British Petroleum
- · Brown-Forman Corporation
- Brownells
- Bruker Corporation
- BT
- Bunge
- CA Technologies
- California Institute of Technology
- · Canadian Nuclear Laboratories
- · Canadian Oil Sands
- · Canexus Corporation
- · CAPA International Education
- Capgemini
- · Capital Group
- · Capital One
- Carvajal Educación
- Caterpillar
- Celgene
- · Cementos Progreso
- CEMEX
- · Central 1 Credit Union
- CEPM
- CEVA Logistics
- CGG
- CH2M Hill

- · Charles Schwab
- · Cineplex Inc.
- · City of Olathe, Kansas

9

- · City of Yarra
- Civeo
- · Clayton Utz
- Club Assist
- · Coca-Cola
- · Colgate Palmolive
- College of Lake County
- · COM DEV International
- · Compass Group
- · Compass Metrics
- ConAgra Foods
- · Constant Contact
- Construtora Andrade Gutierrez
- Continental
- Copersucar
- Crawford & Company
- Credit Union Central of Manitoba
- Crescent Point Energy
- · Crown Worldwide Holdings
- CSIRO
- CSL Behring
- CUNA Mutual Group
- · Danone Nutricia Early Life Nutrition
- Decathlon
- · Dedham Public Schools
- · Del Monte Fresh Produce
- DENSO
- · Deutsche Bank
- Devon Energy
- Dixon Hughes Goodman
- DNP Property Management
- Durham University
- · Eastman Chemical Company
- Eaton
- · Eczacibasi Group
- · Edebé Group
- Educational Testing Service

- Eletros
- · Embassy of Australia
- Embraer
- Emeco International
- Emerson
- · Empresas Polar
- Enbridge
- · Energias de Portugal
- Eneva
- · Equión Energía
- · Ernst & Young
- Erste Group
- ERT
- · European Investment Bank
- EVRAZ
- Falabella
- Federal Mogul
- Fidelity International Limited
- · First American Financial
- · First State Super
- · Forrester Research
- · Fresenius Medical Care
- Fujitsu
- GEBALIS
- · Georgia Institute of Technology
- · Giesecke & Devrient
- · Glasgow Caledonian University
- Gleason
- Goldcorp
- Grace
- · Graphic Packaging International
- · Groupe SEB
- · Grupo Clarín
- Grupo Omnilife-Chivas
- · Guangzhou Nanxin Pharmacy
- H&M Retail
- Halliburton
- Henkel
- Herbalife
- · Hercules Offshore
- Hershey

- Hewlett Packard
- HomeServe
- Honeywell
- Hopewell Group of Companies
- Hoteles City Express
- HSBC
- Humana
- · Hydro Ottawa
- ICA
- ICL Group
- IFA Celtics
- IHS
- Indra
- Information Services Corporation
- Infraestruturas de Portugal
- ING Direct
- Ingersoll Rand
- Ingram Industries Inc.
- Interceramic
- · International Flavors & Fragrances
- · International Personal Finance
- · Intesa Sanpaolo
- IPM Informed Portfolio Management
- Jack in the Box
- Jacobs
- · John Howard Society of Ontario
- · John Lewis Partnership
- · Johnson & Johnson Switzerland
- Johnson Controls
- Johnson Electric
- Johnson Matthey
- JTEKT Corporation
- K+S Potash CanadaKimberly-Clark
- Kinross Gold Corporation
- · Klohn Crippen Berger
- KPMG
- Kroll
- Lancaster University
- LandCorp

- · Lantmännen Unibake
- · Laurentian Bank
- LCJ Investments
- Leighton Holdings
- Lendlease
- Level 3
- Lexmark
- · Lindorff Group
- · Logicalis Inc.
- L'Oréal
- · Lowe's
- · Lufthansa Group
- · Macquarie Group
- Mahle
- Maison Délice
- · Manulife Financial
- Maple Reinders Group
- · Marathon Oil Company
- Marsh
- Marsh & McLennan Companies
- Massachusetts Technology
- Corporation
 MassMutual
- MasterCard
- Materialise
- McCain Foods
- Mead Johnson Nutrition
- Media Capital Grupo
- Medtronic
- MEG Energy
- Mercedes-Benz
- Mercer
- Merck & Co.
- Merrick & Company
- MetLife
- Mexichem
- Molinos
- Monsanto
- Motorola Solutions
- Motta Internacional
- Mundicenter

- NASDAQ
- · National Bank of Canada
- National Democratic Institute for International Affairs
- · Natura Cosméticos
- NCM
- Nestlé
- Nexteer Automotive
- Nice
- Nielsen
- Nissan
- Nomura
- Northwestern Mutual
- Nutrisa
- · Oliver Wyman
- ON Semiconductor
- Opain S.A.
- Oxfam
- PACCAR
- · Pacific Gas and Electric Company
- · Pacific Life Insurance
- · Pan American Silver
- Panalpina
- Panasonic
- · Pentair Valves & Controls
- PepsiCo
- · Pernod Ricard
- Perrigo
- Petrobras
- · PI (Physik Instrumente)
- · Piper Alderman
- PJM Interconnection
- · Plaza Logística
- Portugal Telecom
- Portunus Corporate Advisory
- PPG Industries
- PricewaterhouseCoopers
- · Principal Financial Group
- Privalia
- Proeza
- Prologis

- ProMéxico
- Proximus
- PVH
- QIC
- · Québecor Média
- Raytheon
- · Reckitt Benckiser
- · Reinsurance Group of America
- · Reliance Home Comfort
- Resolute Energy Corporation
- Rexam BCSA
- Robert Bosch
- Roche
- · Royal Bank of Canada
- · Ruizhi Petro Services
- Ryan Companies
- Sage
- SAICA
- San Miguel Global
- Sandvik
- Sanofi
- SAP
- SCA Group
- · Schneider Electric
- · Schneider National
- Schroder Investment Management Australia
- Austra
- Serco
- Siemens
- Simplot
- SKF
- Smartmatic
- Smiths Medical
- Solar Turbines
- Solvay
- Sonae
- SPDAD, Unipessoal (Decathlon Portugal)
- SPX Corporation
- State Street Corporation
- State Super Financial Services

- · Steck Indústria Elétrica
- SteelBridge Solutions
- · Stinger Ghaffarian Technologies
- Strauss Group
- SunGard
- SunTrust Banks
- · Superior Propane
- · Swiss Re
- Symantec Corporation
- · TAM S.A.
- TAQA Bratani
- TasNetworks
- TC Transcontinental
- TE Connectivity
- TechMahindra
- Telstra
- · Tenaris Andean
- TenarisTamsa
- Tenzing
- Tetra Pak
- · Thai Central Chemical
- The Calgary Airport Authority (YYC)
- The Canadian Real Estate
 - Association
- The Canterbury Community Trust
- · The Phoenix Group
- · The Rockport Company
- Tieto
- · Time Warner Cable
- · TNT Express Worldwide
- TUH
- UBS
- UCB
- Union Gas
- · United Breweries Limited
- United Launch Alliance
- United Rentals
- United Super (Cbus)
- · UnitedHealth Group
- Unitywater
- University of Hull

- 36 South Capital Advisors LLP
- 3N
- Aberdeen Asset Management
- Acando
- Accor
- adidas Group
- AECOM-INOCSA
- Airbus Helicopters
- Alcon
- Alliance One International

- Alstom
- Amadeus
- AMD
- American Express
- Amgen
- · Amica Mutual Insurance
- Amil
- Amundi
- Andersen Tax
- Apotex

- Arcos Dourados Comercio de Alimentos
- Armaggan
- Arriva
- Arrow Electronics
- · Assicurazioni Generali
- AstraZeneca
- AT&T
- Atkins
- Atla Consultoria

A note about organizations:

Organizations listed have agreed to be named in the study. This is not a comprehensive list of all participants as some have indicated they did not want their name published.



METHODOLOGY

Proprietary, predictive, and analytical — identifying solutions that will drive gender diversity.

Mercer's When Women Thrive research looks deeply into what it means for women to thrive — grounding our analysis in the data of today's workforce, and also in an examination of the programs, policies, and operational context in which employees work.

FIGURE 5. RESEARCH FRAMEWORK

INDEPENDENT "DRIVER" VARIABLES



DRIVERS EXAMINED:

Health and financial well-being.
Critical skills and experiences

needed for career success.

Leadership engagement and accountability.

CONTROL VARIABLES



CONTROLS INCLUDED:

Region.

Industry sector.

Revenue size.

Global employee headcount.

DEPENDENT VARIABLES



OUTCOMES MEASURED:

Current female representation.

Projected future improvement in female representation at the professional through executive levels.

This research used robust analytics to examine what companies are doing to support female talent across a holistic set of policy categories, and correlated these practices with the following outcomes:

- Current representation of women at the professional through executive levels.
- Projected future representation of women at the professional through executive levels over the next 10 years.

We used a regression-based approach to link survey responses to the specific outcomes described above. The approach controlled for differences across regions and industries, and between organizations of different sizes.

Potential drivers were analyzed — one at a time — to assess their impact on our outcome measures, using a statistical model that accounted for the above controls. This approach ensures that the analysis had sufficient

statistical power to identify true effects. Relationships presented are statistically significant at conventional levels.

We also wanted to understand the extent to which organizations are offering key programs — from maternity/paternity leave, caregiving, and sponsored child care to diversity and inclusion resource groups — and actually using them. You will find regional comparisons in our global report on these important programs.



KEY FINDINGS

WOMEN CONTINUE TO BE UNDERREPRESENTED IN THE WORKFORCE AT ALL CAREER LEVELS

 Only 60%-70% of the employable female population is in the workforce, versus male participation rates in excess of 80%.¹

Women make up only 35% of the average company's workforce at the professional level and above.

- Female representation declines as career level rises. Globally, women make up 33% of managers, 26% of senior managers, and only 20% of executives.
- There is an increased focus on hiring and promoting women into executive ranks, seemingly driven by regulation and heightened media attention.

ORGANIZATIONS ARE FAILING TO BUILD FUTURE FEMALE TALENT PIPELINES

- Current female hiring, promotion, and retention are insufficient to create gender equality over the next decade.
- Improvements in hiring at the highest levels of the organization are not extending to lower levels.
- The progress made over our 2014 data does not appear to be the result of systemic improvements in good practices that will support long-term success. Instead, it seems to result from ad hoc actions, such as increased hiring at the top.

THIS IS A GLOBAL ECONOMIC IMPERATIVE WITH DEEP SOCIAL IMPLICATIONS

- Today, there is no region not committed to improving gender equality. Indeed, there are profound implications for women, their economies, their companies, even their families.
- What we're doing now is radically changing the trajectory addressing the deep-rooted inertia that has held organizations and leaders back from real progress on gender diversity.
- Studying and talking alone won't lead to change.
- Our research shows that there are strategies waiting for you. With this report, we give you the actions to take today to become the company you want to be tomorrow.

A REGIONAL OVERVIEW OF WHERE WOMEN ARE THRIVING — AND WHERE THEY ARE NOT



ARE WOMEN THRIVING IN ASIA?



ARE WOMEN THRIVING IN EUROPE?

Most regions of the world continue to face challenges in increasing women's representation at all levels, with Asia projected to have the lowest representation of women in 2025. A bright spot is Latin America, the only region on track to reach gender parity at the professional level and above by 2025.

Asia is projected to have the lowest representation of women in 2025.

- A focus on increasing representation at the top of organizations will not help Asia move out of last place over the next decade in terms of overall female representation.
- Female representation will reach only 28% at the professional level and above by 2025, given current hiring, promotion, and retention rates.
- Organizations here are least likely, compared with other regions, to be focused on many of the drivers of gender diversity uncovered by this research — the engagement of their middle managers (30%) and their male employees (28%), the adoption of a rigorous pay equity process (25%), or the review of performance ratings by gender to look for adverse impact (20%).

Despite growth in female representation at top levels, European organizations are not on track to make any improvement in female representation at the professional level and above over the next decade.

- Women will make up 37% of those at the professional level and above in 2025 — the same percentage as today.
- However, hire rates for women at the top of the organization are almost double those for men. This might reflect the impact of quotas, regulation, or media pressure. Regardless, the "quick fix" isn't working, as organizations fail to put into place supporting policies and practices, and as senior women are more likely to exit.
- European participants are much less likely to agree that their women are as well-represented in P&L jobs as they are in functional jobs.



ARE WOMEN THRIVING IN LATIN AMERICA?

Latin America is the only region on track to get close to gender parity at the professional level and above by 2025.

- Although women account for 17% of executives today, they are projected to account for 44% of executives in 2025, given current hiring, promotion, and retention rates.
- Women are more likely than men to be promoted from every level and twice as likely to be promoted from the senior manager level.
- Latin American participants are doing best globally when it comes to middle management engagement in D&I efforts (51%) and equal representation of women in P&L and functional jobs (48%).
- The challenge in Latin America will be to sustain the momentum observed over the past two years.



ARE WOMEN THRIVING IN THE US AND CANADA?

Although women make up more of the mid- and senior-level workforce in North America than in any other region, current talent flows will yield virtually no gain in women's representation at the professional level and above over the next decade.

- Although we have seen improvements in promoting and hiring women into the executive level over the past year, women are hired at lower rates at other levels.
 Again, organizations appear to be focused on a quick fix to improve senior-level representation.
- Less than a quarter of organizations agree that their managers are provided training to actively manage leave and flexibility programs (24%) or report equal representation of women in P&L and functional jobs (22%).
- The region is ahead of other regions when it comes to customizing retirement and savings education/training programs by gender — although this is still very rare, with only 14% of organizations doing so.



ARE WOMEN THRIVING IN AUSTRALIA AND NEW ZEALAND?

Lower hiring and retention rates for women at the executive level, relative to men, mean that women will hold only a third of top jobs by 2025.

- Women currently make up only 17% of executives and 33% of professionals and above — the second-lowest rates after Asia.
- Organizations are much more likely than those in other regions to review performance ratings by gender (38%) and actively manage leave and flexibility programs (57%).

Section 3 of this report includes the detailed findings for each region.

MERCER'S 6P'S OF AN EFFECTIVE GENDER STRATEGY

This research reveals that breaking through inertia and advancing women in the workplace requires **individual** and **organizational** alignment. At Mercer, we call this our 6 P's of an effective gender diversity strategy.

WOMEN THRIVE WHEN THERE IS INDIVDIUAL AND ORGANIZATIONAL ALIGNMENT



INDIVIDUAL

PASSION

PERSONAL

PERSEVERENCE

INDIVIDUALS NEED TO:

- · Have passion to drive diversity
 - · Make it a personal priority
- Show perseverance over time





ORGANIZATIONAL

PROOF

PROCESS

PROGRAMS

ORGANIZATIONS NEED TO:

- Rely on proof before jumping to solutions
- Install regular, robust processes to ensure equity
 - Implement and support critical programs

PASSIONATE LEADERSHIP

WOMEN THRIVE WHEN LEADERS AT ALL LEVELS ARE PASSIONATELY ENGAGED.

Only 52% of organizations believe their board members are engaged in D&I initiatives and just 39% agree their middle managers are engaged.

- Organizations with leaders who are actively engaged in D&I have more women at the top, and they hire, promote, and retain women at higher rates relative to men.
- Our experience shows that it is not enough for leaders to mandate change — they must personally drive change through communication and exemplary behavior.

PERSONAL COMMITMENT

WOMEN THRIVE WHEN MEN ARE ENGAGED — AND SEE GENDER DIVERSITY AS A WIN-WIN.

Men today are not perceived to be strongly engaged in gender diversity efforts — only 38% of organizations say their male employees are engaged in D&I activities.

- Organizations where men are actively driving D&I efforts have made more progress on improving gender diversity than those where men are not engaged.
- Greater gender equity can improve family economics and afford greater opportunities and flexibility to both men and women.
- Incentives for executives to achieve goals are insufficient to drive progress. Executives need to be deeply committed to success.



PERSEVERENCE

WOMEN THRIVE WHEN THE FOCUS IS BROADER THAN ACQUIRING DIVERSE TALENT AT THE TOP.

Organizations are not making progress in building their future female talent pipeline.

- Though our data show a recent improvement in hire rates for women relative to men at senior levels, in most regions, men continue to be hired into and promoted from mid-level positions at higher rates than women.
 And women in senior levels are more likely than men to leave the organization.
- Although focus at the top is necessary given that women today hold only 20% of executive-level positions, the failure to focus further down the pipeline means that women will still represent only 40% of the workforce at the professional level and above by 2025. Organizations need to focus on systemic, supporting practices to build the female talent pipeline that will sustain gender equality in the long term.



EXECUTIVE SUMMARY 2016 21

PROOF OF WHAT IS HELPING AND WHAT IS HURTING

WOMEN THRIVE WHEN LEAVE AND FLEXIBILITY PROGRAMS ARE ACTIVELY MANAGED.

Leave and flexibility programs can either help or hurt gender diversity, depending on who uses them and how well they are managed.

- When both men and women use leave programs, organizations exhibit higher female representation.
- Only 29% of organizations say they give their managers training so they can effectively support employees through the maternity/paternity leave and returnto-work processes — and effectively counter any unconscious bias in rewards and promotion decisions that might be triggered by leave.

WOMEN THRIVE WHEN THEIR UNIQUE COMPETENCIES ARE LEVERAGED IN HIGH BUSINESS-IMPACT ROLES.

Our research finds that women have different and unique skills relative to men — skills that are considered critical to career success.

 Traditional job design and valuation leave business growth potential untapped, as leadership competencies are often more closely aligned with the relative strengths of men. Competencies should be updated to reflect what companies need in order to be successful in a changing economy.

PROCESSES THAT ACTIVELY SUPPORT WOMEN


WOMEN THRIVE WHEN THERE IS A DILIGENT PAY EQUITY PROCESS.

Only 35% of organizations report a pay equity analysis process built on a robust statistical approach.

 Organizations can drive greater gender equality by conducting pay equity analyses and developing processes supported by a dedicated team that relies on a statistical approach. These efforts should also include formal remediation protocols to address identified pay equity risks. WOMEN THRIVE WHEN PROMOTION AND PERFORMANCE MANAGEMENT PROCESSES INCLUDE A GENDER LENS.

Less than 30% of organizations routinely review performance ratings by gender to check for disparities that translate into differences in opportunities for men and women.

 Progress on gender diversity requires regular focus on equity in performance evaluation and advancement opportunity.



EXECUTIVE SUMMARY 2016 23

PROGRAMS THAT SUPPORT WOMEN'S UNIQUE NEEDS

WOMEN THRIVE WHEN THEIR UNIQUE HEALTH NEEDS ARE SUPPORTED.

Female representation increases when organizations understand and support women's unique health needs.

- Women have a unique relationship with health care —
 as patients, caretakers, and decision-makers but
 only 45% of organizations agree that supporting
 this unique relationship is important in attracting and
 retaining female talent.
- Only 22% of organizations conduct analyses to identify gender-specific health needs and education.

WOMEN THRIVE WHEN THEIR UNIQUE FINANCIAL NEEDS ARE SUPPORTED.

Gender-specific financial wellness practices drive better future representation of women.

- Women face a "perfect storm" financially, because they tend to work in lower-paid employment than men, have more significant gaps in service, and live longer than men, so they need retirement funds to last longer. On top of that, women are more riskaverse investors,² impacting overall returns.
- Less than 10% of organizations offer retirement programs customized for the behaviors and needs of different genders, or monitor savings and investment choices by gender.



² Nasdaq. "Men vs. Women: Risk Aversion," 2013, available at http://www.nasdaq.com/article/men-vs-women-risk-aversion-cm297364.



HOW MERCER CAN HELP YOUR GENDER DIVERSITY STRATEGY

We are here for you. For more information, contact us or visit us at www.whenwomenthrive.net.

DIAGNOSTICS AND STRATEGY

BASE YOUR STRATEGY ON ROBUST WORKFORCE ANALYTICS AND DATA

Mercer has powerful predictive analytics capabilities to support effective strategy development.

ROADMAP

IDENTIFY DISRUPTERS AND SOLUTIONS TO ADDRESS YOUR NEEDS

Mercer's team of D&I experts can assist your company in building a roadmap focused on your priorities.

EXECUTION

EXECUTE ON YOUR ROADMAP WITH CLARITY AND FOCUS

Mercer has the unique ability and experience to structure our services to your organization's exact needs. We can provide resources to bolster in-house capabilities, or manage the entire project from start to finish.

MEASURE

CREATE A DASHBOARD FOR ALL LEVELS OF THE ORGANIZATION

It is important to keep a pulse on the key measures of success to ensure you are progressing. Mercer has a variety of tools and portals that will assist in measuring and communicating progress.

CONTACTS

GLOBAL:

Pam Jeffords, Partner pam.jeffords@mercer.com +1 303 376 5838

EUROPE:

Mandy Schreuder, Principal mandy.schreuder@mercer.com +33 1 55 21 36 49

For more information, contact us or visit us at www.whenwomenthrive.net.

WHAT'S NEXT?

TAKE ACTION TODAY

- Be a part of it: www.whenwomenthrive.net.
- Join the When Women Thrive LinkedIn group.
- Join the conversation: #WhenWomenThrive.
- Become a member of our global D&I networks.
- Benchmark your own responses and be part of our When Women Thrive research.
- Engage at our When Women Thrive events around the world.
- Talk to our When Women Thrive experts. Contact your local Mercer office.

JOIN US ON THIS JOURNEY

We invite organizations around the world, in all industries and from all sectors, to join the growing community of organizations that have embarked on this journey toward a thriving female workforce. Successfully moving forward will require all of us to think and act differently. But the rewards for fully using this significant workforce are sure to drive great value.

CONTRIBUTORS

Linda Chen, Senior Associate

Erin Defoyd, Principal

Anne Hetterich, Associate

Pam Jeffords, Partner

Brian Levine, PhD, Partner

Patricia A. Milligan, Senior Partner

Jennifer Openshaw, Partner

Samantha Polovina, Principal

Mandy Schreuder, Principal

The authors wish to extend a special thank you to Margaret Chabowski, Inna Ward, and Rebecca Crisp for their editorial work; to Rich Hewitt, Amram Perez, and Paul Devlin for their support with design and production; and to Mercer's Talent Information Solutions Online Survey team and the Data Mining & Insights team for their survey administration and support.

ABOUT WHEN WOMEN THRIVE

Founded in 2014, When Women Thrive is Mercer's global research initiative designed to help companies drive their growth through their female workforce.

Organizations that make women a priority may capture a portion of the reported \$12 trillion economic opportunity.

It's Mercer's goal to help firms implement successful diversity initiatives — leveraging our unique data and predictive analytics — to realize their corporate growth goals.

ABOUT MERCER

Mercer is a global consulting leader in talent, health, retirement, and investments. Mercer helps clients around the world advance the health, wealth, and performance of their most vital asset — their people.

Mercer's more than 20,000 employees are based in more than 40 countries, and the firm operates in over 130 countries.


Mercer is a wholly owned subsidiary of Marsh & McLennan Companies (NYSE: MMC), a global professional services firm offering clients advice and solutions in the areas of risk, strategy, and people. With 57,000 employees worldwide and annual revenue exceeding \$13 billion, Marsh & McLennan Companies is also the parent company of Marsh, a leader in insurance broking and risk management; Guy Carpenter, a leader in providing risk and reinsurance intermediary services; and Oliver Wyman, a leader in management consulting.

For more information, visit www.mercer.com.

Follow Mercer on Twitter: @Mercer RESEARCH SURVEY
CONDUCTED IN
COLLABORATION
WITH EDGE CERTIFIED
FOUNDATION

EDGE is the only global assessment methodology and business certification standard for gender equality.

The EDGE assessment methodology was developed by the EDGE Certified Foundation and launched at the World Economic Forum in 2011. EDGE Certification has been designed to help companies not only create an optimal workplace for women and men but also to benefit from it. EDGE stands for Economic Dividends for Gender Equality and is distinguished by its rigor and focus on business impact. The methodology uses a business rather than a theoretical approach that incorporates benchmarking, metrics, and accountability into the process. It assesses policies, practices, and numbers across five areas of analysis: equal pay for equivalent work, recruitment and promotion, leadership development training and mentoring, flexible working, and company culture. EDGE Certification has received the endorsement of business, government, and academic leaders from around the world.



Copyright 2016 Mercer LLC. All rights reserved. mercer.com